

Daily Derivatives & Market Report

dy/dx

Friday, March 31, 2017

CONTENTS

Pg No.	Particulars
3	Market Summary
4	Nifty Futures – Derivatives Snap
5	Activity in Nifty Options
6	What do Nifty Technicals suggest
	Disclaimer



Market Summary

Domestic Indices	Close	Points	% Chg
SENSEX	29620.5	-26.92	-0.09
NIFTY	9173.75	0.0	0.0
MIDCAP	14096.6	111.1	0.79
SMLCAP	14433.8	102.6	0.72
BSEFMC	9270.2	-33.88	-0.36
AUTO	22012.6	48.68	0.22
POWER	2274.4	12.59	0.56
REALTY	1599.9	-8.55	-0.53
BSE IT	10365.5	-32.04	-0.31
BANKEX	24420.7	-180.3	-0.73
OILGAS	13563.6	246.0	1.85
METAL	11804.4	131.6	1.13

Currency Futures	Close	Pre. Pts	% Chg
26-Apr-16 EUR-INR	69.64	70.05	-0.61
26-apr-16 USD-INR	65.05	65.12	-0.07
26-Apr-16 GBP-INR	81.19	81.21	-0.02
26-Apr-16 JPY-INR	58.24	58.66	-0.71

Advance/ Decline	Adv	Dec	Un Ch.
NSE	938	698	86
BSE	1617	1132	224

FII/DII Capital Mkt*	Buy	Sell	Net
FII	5360	5655	(296)
DII	5392	3893	1499

*NOTE: - FII AND DII data figure is provisional

Market Commentary

It turned out to be a lackadaisical performance from the Indian equity indices on Friday, as they failed to snap the session in the positive territory and ended on flat note as traders avoided taking long positions ahead of the end of the fiscal year 2017. Sentiments remained subdued with the report that the Reserve Bank of India (RBI) is likely to keep key interest rates unchanged on April 6, 2017. The RBI shifted to a neutral stance from accommodative in February and this, in turn, may prompt the central bank to hold rates in the ensuing meet early next month. However, losses remained capped with the report that India's consumer confidence is highest compared to other emerging market peers. According to the Credit Suisse Emerging Consumer Scorecard, India has the highest consumer confidence score among the eight emerging markets surveyed -- Brazil, China, India, Indonesia, Mexico, Russia, South Africa and Turkey. India's buoyant consumer sentiment was supported by consumers' greater confidence in their current and future finances, as well as relatively lower inflation expectations.

On the global front, Asian markets ended mostly lower on Friday, as investors turned cautious ahead to next week's highly anticipated meeting between the leaders of US and China. Concern grew in the region after US President Donald Trump said that the meeting with China will be a very difficult one in that we can no longer have massive trade deficits and job losses.

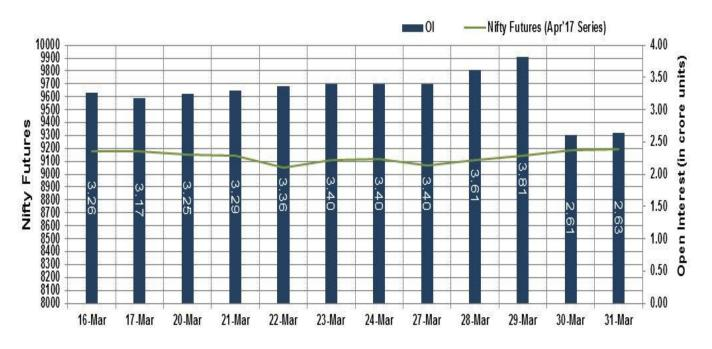
Market Turnover & FII Derivative Data

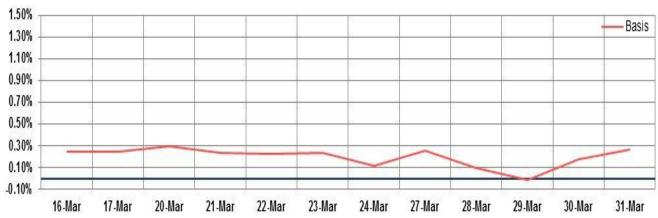
Market TO	Current	Previous	Net%
BSE CASH	4954	4607	8
NSE CASH	26789	42229	(37)
NSE FO	204160	594358	(66)

FII Derivatives	Buy	Sell	Net
Ind. Futures	1809	1742	68
Ind. Options	19236	18482	754
Stk. Futures	6831	7135	(304)
Stk. Options	4097	3809	287



Nifty Futures

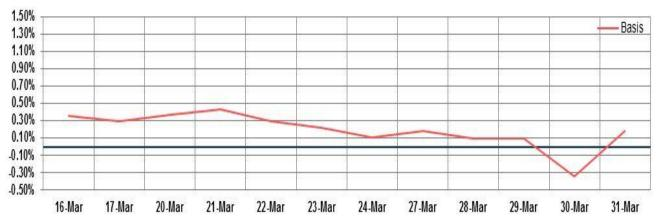




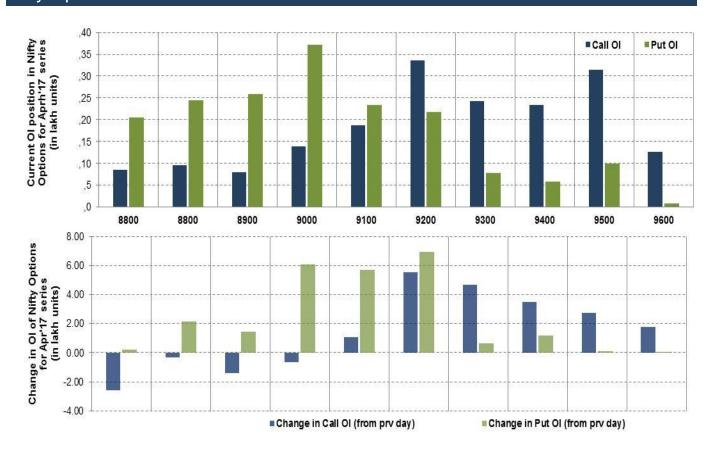


Bank Nifty Futures





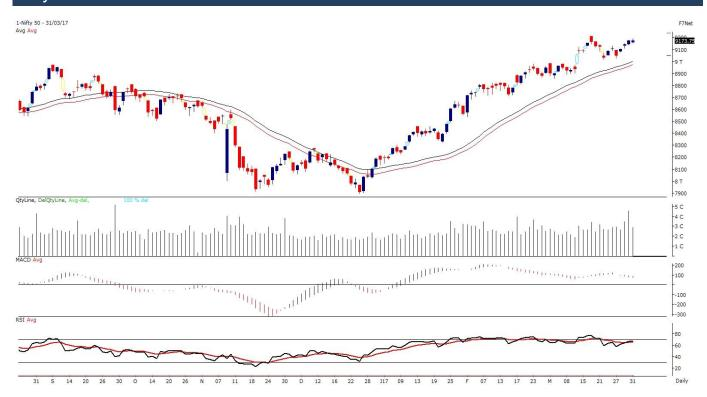
Nifty Options



Note – Change in OI of Nifty Options refers to change from previous trading day Source-NSE, SIHL Derivatives Research (Institutional Equities)

- → Among Nifty calls 9,200 SP from the Apr month expiry was the most active call with an addition of 0.55 million in open interest.
- → Among Nifty puts, 9,000 SP from the Apr month expiry was the most active put with an addition of 0.61 million open interests.
- → The maximum OI outstanding for Calls was at 9,200 SP (3.36mn) and that for Puts was at 9,200 SP (3.71mn).

Nifty Technicals & Indices Levels



Nifty Cash prices have settled at 9173.75 no change from its previous close. On the upper side prices are likely to trade higher till 9200 and 9250 levels, while lower side it has support of 9100 and 9050 levels. Intraday traders should be cautious and take position accordingly.

Source-Spider, SIHL Research (Institutional Equities)

Pivot	CMP	R2	R1	Pivot	S1	S2
Nifty	9174	9212.1	9192.9	9173	9153.3	9132.9
Sensex	29621	29755.3	29687.9	29620	29552.9	29485.2
Nifty Futures	9198	9226.5	9212.1	9194	9179.7	9161.7
Bank Nifty	21444	21637.6	21540.9	21477	21380.7	21317.3
CNX IT	10703	10814.3	10758.8	10697	10641.3	10579.4



Fresh Longs ↑ Open Interest ↑ Price								
Script	Prev. OI	Cur. OI	% Chg. OI	LTP	Price % Chg			
TORNTPHARM	178,800	231,600	29.53	1534.50	3.12			
NIITTECH	592,500	712,500	20.25	438.80	4.14			
PCJEWELLER	858,000	960,000	11.89	420.60	0.32			
JINDALSTEL	32,013,000	35,757,000	11.70	121.70	1.37			
Short-Covering ↓ Open Interest	Price							
Script	Prev. OI	Cur. OI	% Chg. OI	LTP	Price % Chg			
AMARAJABAT	1,831,800	1,765,200	-3.64	893.40	1.93			
CAIRN	28,689,500	27,618,500	-3.73	306.80	1.71			
ADANIPORTS	12,770,000	12,230,000	-4.23	340.25	0.01			
CGPOWER	17,448,000	16,476,000	-5.57	78.20	1.36			
Fresh Shorts ↑ Open Interest ↓ P								
Script	Prev. OI	Cur. OI	% Chg. OI	LTP	Price % Chg			
JUSTDIAL	2,472,000	2,864,400	15.87	529.10	-2.89			
JPASSOCIAT	150,824,000	168,844,000	11.95	13.85	-2.12			
VOLTAS	5,602,000	6,198,000	10.64	414.30	-0.44			
IFCI	59,576,000	64,328,000	7.98	29.90	-0.99			
Long Unwinding ◆ Open Interest	Long Unwinding ◆ Open Interest ◆ Price							
Script	Prev. OI	Cur. OI	% Chg. OI	LTP	Price % Chg			
M&MFIN	13,805,000	13,582,500	-1.61	315.55	-0.27			
HDFC	9,975,500	9,812,500	-1.63	1509.95	-0.93			
JETAIRWAYS	5,688,000	5,586,000	-1.79	528.90	-1.23			
L&TFH	20,934,000	20,529,000	-1.93	123.80	-0.28			



Disclaimer:

The Information provided by SMS or in newsletter or in any document has been prepared by Shah Investor's Home Ltd (SIHL). The Information provided by SMS or in newsletter does not constitute an offer or solicitation for the purchase or sale of any financial instrument or as an official confirmation of any transaction. The information contained herein is from publicly available data or other sources believed to be reliable, but we do not represent that it is accurate or complete and it should not be relied on as such. SIHL or any of its affiliates/ group companies shall not be in any way responsible for any loss or damage that may arise to any person from any inadvertent error in the information contained in this report or SMS. This Information provided by SMS, reports or in newsletter is provided for assistance only and is not intended to be and must not alone be taken as the basis for an investment decision. The user assumes the entire risk of any use made of this information. Each recipient of this Information provided by SMS, report or in newsletter should make such investigation as it deems necessary to arrive at an independent evaluation of an investment in the securities of companies referred to in this information provided by SMS, report or in newsletter (including the merits and risks involved), and should consult his own advisors to determine the merits and risks of such investment. The investment discussed or views expressed may not be suitable for all investors. This information is strictly confidential and is being furnished to you solely for your information.

The information should not be reproduced or redistributed or passed on directly or indirectly in any form to any other person or published, copied, in whole or in part, for any purpose. The information provided by report or SMS is not directed or intended for distribution to, or use by, any person or entity who is a citizen or resident of or located in any locality, state, country or other jurisdiction, where such distribution, publication, availability or use would be contrary to law, regulation or which would subject SIHL and affiliates/ group companies to any registration or licensing requirements within such jurisdiction. The distribution of this Information provided by SMS or in newsletter in certain jurisdictions may be restricted by law, and persons in whose possession this Information provided by SMS or in newsletter comes, should inform themselves about and observe, any such restrictions. The information given or Information provided by SMS, report or in newsletter is as of the date of the issue date of report or the date on which SMS provided and there can be no assurance that future results or events will be consistent with this information. This information is subject to change without any prior notice. SIHL reserves the right to make modifications and alterations to this statement as may be required from time to time. However, SIHL is under no obligation to update or keep the information current.

Nevertheless, SIHL is committed to providing independent and transparent recommendation to its client and would be happy to provide any information in response to specific client queries. Neither SIHL nor any of its affiliates, group companies, directors, employees, agents or representatives shall be liable for any damages whether direct, indirect, special or consequential including lost revenue or lost profits that may arise from or in connection with the use of the information. Past performance is not necessarily a guide to future performance. The disclosures of interest statements incorporated in the Information provided by SMS, report or in newsletter are provided solely to enhance the transparency and should not be treated as endorsement of the views expressed in the report. The analyst for this report certifies that all of the views expressed in this report accurately reflect his or her personal views about the subject company or companies and its or their securities, and no part of his or her compensation was, is or will be, directly or indirectly related to specific recommendations or views expressed in this report.

About Us:

Shah Investor's Home Ltd (SIHL) is an ISO 9001:2008 Certified financial Services Company established in 1994 at Ahmadabad, Gujarat. Customer satisfaction is guaranteed through our diversified product portfolio, professional management and customer first attitude. SIHL was the first broking house in Gujarat with membership in National Securities Depository Ltd (NSDL) and was the first broking name providing services in NSE F&O in Ahmedabad. Today, SIHL ranks among the top most players in Gujarat in retail stock broking area with 45 branches, 350 franchisee across India and providing service to more than 1,25,000 clients.